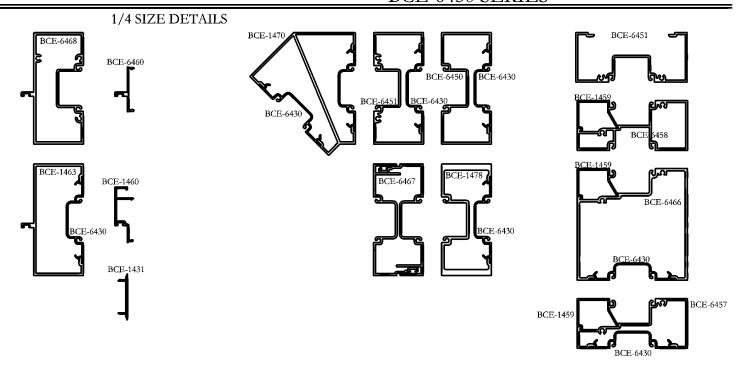
INDEX SHEET 2" X 4 1/2" FLUSH GLAZED BCE-6450 SERIES

SD-137 REV A PG 1



THIS SYSTEM IS DESIGNED TO BE ASSEMBLED WITH #10 SCREWS.

	GASKETS	
UNIVERSAL RUBBER COMPAN 800-782-2375	NY 2028 2090	1" GLASS (INTERIOR AND EXTERIOR) 5/8" GLASS IN 1-3/8" POCKET
REED RUBBER PRODUCTS 800-325-9698	3734 4893	GASKET (INTERIOR AND EXTERIOR) ALTERNATIVE
TREMCO 800-321-6357	TR-2062E	GASKET (INTERIOR AND EXTERIOR)
	DOOR PILE	
SCHLEGEL CORP. 800-828-6237	AS SELECTED	USED WITH BCE-1460 AND LIKE SHAPE
AMESBURY GROUP INC. 704-878-6892	AS SELECTED	USED WITH BCE-1460 AND LIKE SHAPES

SD-137 REV A PG 2

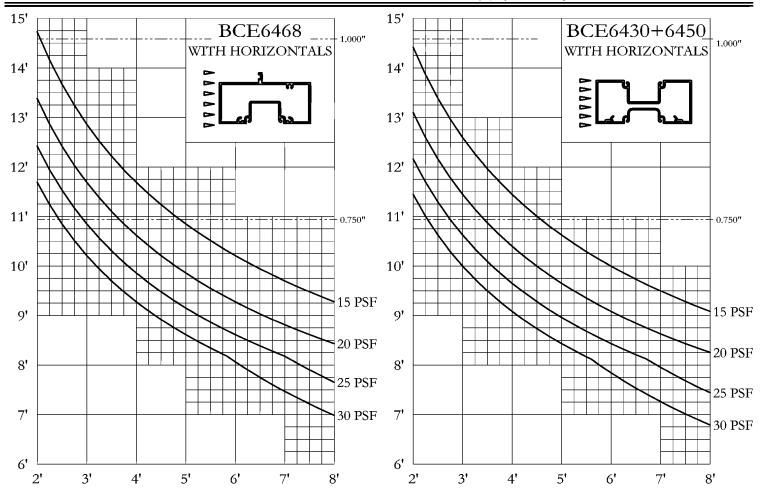
PRICING FACTORS 2" X 4 1/2" FLUSH GLAZED BCE-6450 SERIES



		DCI	<u> </u>	ZICILZO		ALOMINOM
WEIGHT PER FT	EST PER	FACTOR	CAVITY AREA	PART NUMBER	STRUCTURAL VALUES X-X Y-Y	1/8 SIZE DETAILS
1.152	24.439	21	N/A	BCE6450	0.434 I 2.584 0.362 S 1.148	$x \prod_{Y}^{Y} x$
1.246	25.487	20	N/A	BCE6451	0.464 I 2.697 0.372 S 1.199	x Y x
1.034	21.202	21	N/A	BCE6457	0.348 I 2.099 0.346 S 0.832	X X X
1.366	16.348	20	N/A	BCE6458	0.474 I 2.332 0.403 S 0.949	X X X
0.425	11.493	27	N/A	BCE6430	0.021 I 0.366 0.053 S 0.209	x Y X
0.325	8.543	26	N/A	BCE1459	0.039 I 0.100 0.047 S 0.111	x Y x
0.210	5.869	28	N/A	BCE6460	0.005 I 0.045 0.011 S 0.045	X Y X
1.748	30.521	17	N/A	BCE6466	4.669 I 3.072 1.917 S 1.203	x x
0.977	21.064	22	N/A	BCE6467	0.164 I 1.988 0.128 S 0.864	x Y
1.712	17.165	19	N/A	BCE6468	0.880 I 3.145 0.619 S 1.387	x Y
0.163	4.938	30	N/A	BCE1431	0.001 I 0.040 0.003 S 0.043	X Y Y
0.308	8.644	28	N/A	BCE1460	0.013 I 0.120 0.027 S 0.096	x y x y
1.124	20.894	19	N/A	BCE1463	0.564 I 2.801 0.420 S 1.238	x x
1.424	27.580	19	N/A	BCE1470	1.619 I 3.345 0.625 S 1.143	X X Y
2.086	23.440	11	N/A	BCE1478	0.677 I 5.532 0.592 S 2.459	x Y x

WINDLOAD CHARTS 2" X 4 1/2" FLUSH GLAZED BCE-6450 SERIES

SD-137 REV A PG 3

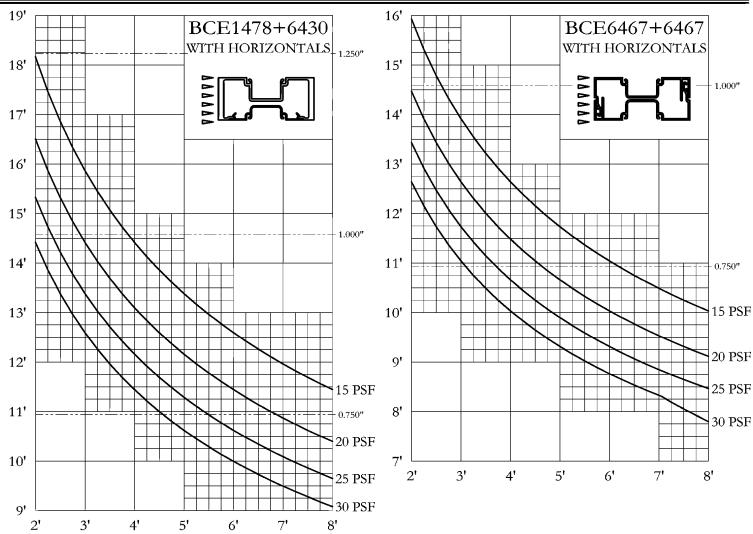


^{#1} THESE WINDLOAD CHARTS ARE BASED UPON THE LESSER OF DEFLECTION RATIO (L/175) OR STRESS (12667)

SD-137 REV A PG 4

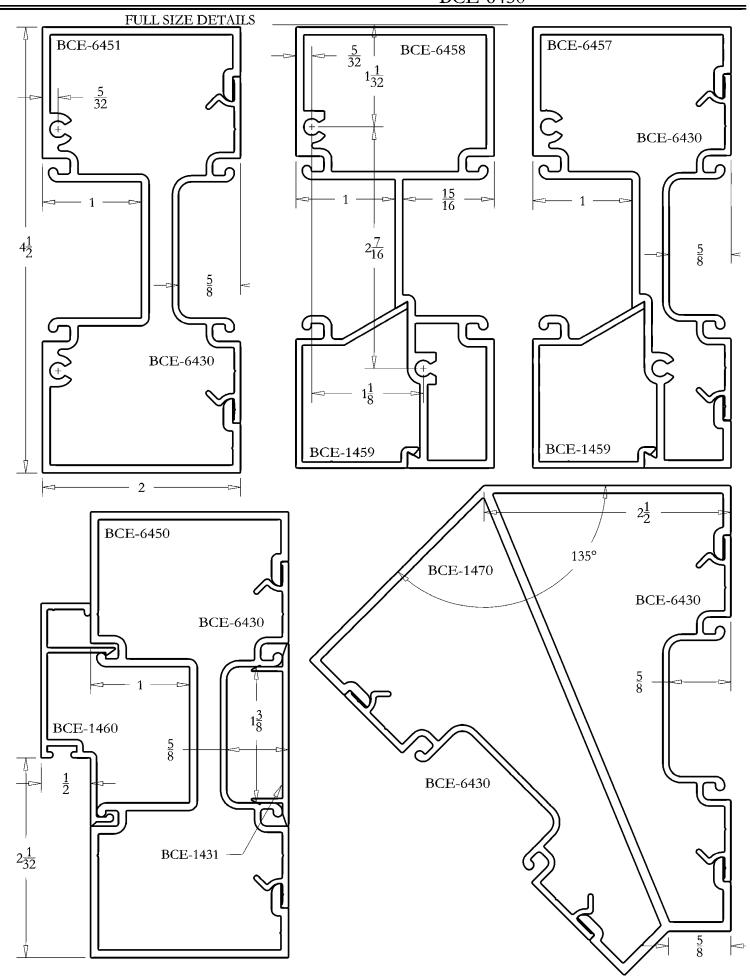
WINDLOAD CHARTS 2" X 4 1/2" FLUSH GLAZED BCE-6450 SERIES





DETAIL SHEET 2" X 4 1/2" FLUSH GLAZED BCE-6450

SD-137 REV A PG 5



SD-137 REV A PG 6

DETAIL SHEET 2" X 4 1/2" FLUSH GLAZED BCE-6450



